



lightweight travel trailers

CONNECT

6

URY

UE,

A.R.



CONNECT SE & CONNECT lightweight travel trailers

ONNECT

Getting into the action JUST GOT EASIER!

The all-new **CONNECT SE** is available in several diverse floorplans. Slideouts make SE feel spacious and welcoming.

Modeled after Connect but lighter and lower-priced, the SE is nicely outfitted, including:

- Handcrafted solid maple cabinetry
- Queen beds
- Fiberglass exterior
- Aerodynamic front profile









← EXTRA-LARGE DINETTE accommodates the whole family, with additional storage space under the dinette seats. (C312BHKSE shown)



UNDER-OVEN DRAWER
neatly fits bulky kitchen items.
(C312BHKSE shown)

KITCHEN features

- gas cooktop with glass cover and built-in oven
- stainless steel microwave
 double door
- double-door 8-CU-FT refrigerator
- spacious pantry





SEAMLESS COUNTERTOPS with a deep under-mount stainless steel kitchen sink and stainless steel high-rise faucet. (C271RLSE shown)



GLASS COVER THAT
ADDS COUNTER SPACE,
plus LED-lighted knob accents. (C271RLSE shown)



STANDARDS

- 3/8" Fully Walk-On Roof Decking
- 1-Piece Seamless Roof w/SuperFlex[®] Roofing Material
- UVA & UVB Resistant Gelcoat Lamilux[®] Exterior F/G
- Protective Front Diamond Plate
- Extra-Large Baggage Doors w/Magnetic Catches
- KZ Easy-Catch Baggage Door Systems
- LED Exterior Lighting
- Outside Entertainment Prep (EXT 110V & cable outlets)
- Outside Shower
- (4) Stabilizer Jacks
- (2) 20# LP Bottles w/Bottle Cover
- Satellite & Cable Hookups
- 30 AMP Service
- 13.500 BTU A/C
- Water Heater Bypass
- Black Flush Tank
- Digital TV Antenna w/Booster

Illtra Linhtweinht Travel Traile

- 3-Burner Range w/Oven
- High-Rise Faucet
- Rich Woodbridge Maple Cabinetry

- Hand-Crafted Mortise & Tenon **Glazed Cabinet Doors**
- Roller Ball Bearing Drawer Glides
- Linoleum Throughout
- LED Interior Lighting
- Nightshades
- Shower Surround
- · Skylight over Tub
- · Roof Vent in Bath
- High Thread Count Quilted Reversible Queen Bedspread

OPTIONS

- 15.000 BTU A/C IPO 13.500 BTU A/C
- 8 CU FT Gas/Electric Refrigerator IPO 10 CU FT 12V Refrigerator
- 50 AMP Service for 2nd A/C

KZ ADVANTAGE PACKAGE (MANDATORY OPTION) EXTERIOR

- Color Infused Titanium Exterior Fiberglass
- Friction-Hinged Entry Door

C2010000

Power Front Jack

- Key Alike Program for Baggage & Entry Doors
- Magnetic Catches for Baggage Doors
- Screenshot on Entry Door
- Exterior Speakers
- Spare Tire & Carrier
- Amber Light Step
- Solar Prep
- Backup Camera Prep
- Nitrogen Filled Tires
- Battery Disconnect Switch
- Climate Package (heated, insulated & enclosed underbelly)
- Polished Chrome Wheels
- Black Tank Flush
- · Outside Shower
- · Outside Kitchen (select models)

INTERIOR

COST DRIVE

- Jackknife w/Middle Console
- Drop-In Cooktop w/Glass Cover & Oven
- 12V Dual USB Port in LR
- Seamless Countertops w/Deep Undermount Stainless Steel Kitchen Sink

COCTOUVEE

00740100

Plywood Bed Base w/Gas Struts

- 12V USB in Bunk Area
- (2) 6.5" Interior Speakers
- Multimedia Stereo w/Bluetooth, DVD & NFC Wireless Connectivity
- Foot Flush Toilet
- Cabinet Doors at Booth Dinette
- Pleated Shades
- Wider Pocket/Passage Interior Doors

KZ CONVENIENCE PACKAGE (MANDATORY OPTION) EXTERIOR

- Power Awning w/LED Light Strip
- Omnidirectional HDTV Antenna
- LED Lights in Exterior Speakers

INTERIOR

- Residential-Grade Linoleum
- 10 CU FT 12V Refrigerator w/Dual **Temperature Control**
- Stainless Steel Microwave

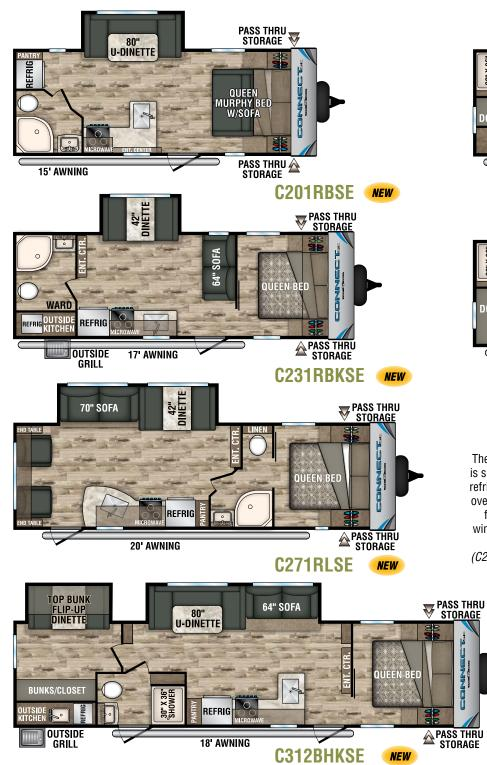
004000000

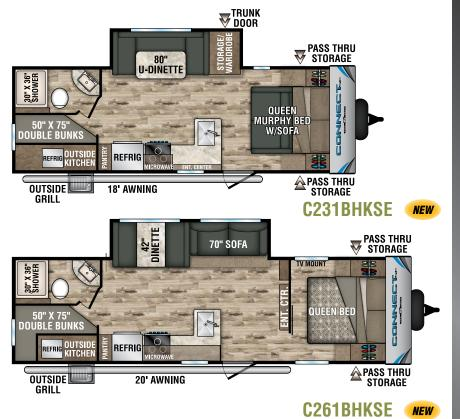
- Stainless Steel Residential Kitchen Faucet
- Interior Control Switches on Overhead End Cabinet
- Accent Trim on Corners/Entry Doors

Ultra Lightweight Travel Trailers	GZUTRBSE	CZ31BHKSE	CZ3TRBKSE	CZ61BHKSE	UZ/TRLSE	C312BHKSE
UVW (Unloaded Vehicle Weight)*	4,690	5,295	5,260	5,850	5,730	7,255
Dry Hitch Weight*	470	675	505	640	720	650
Dry Axle Weight*	4,220	4,620	4,755	5,210	5,010	6,605
NCC (Net Carrying Capacity)	1,310	1,505	1,540	1,150	1,070	1,045
GVWR	6,000	6,800	6,800	7,000	6,800	8,300
Interior Height	78"	78"	78"	78"	78"	78"
Exterior Height w/ A/C	10' 8"	10' 8"	10' 8"	10' 8"	10' 8"	10' 8"
Exterior Width	96"	96"	96"	96"	96"	96"
Exterior Length	24' 10"	27' 8"	27'	31' 10"	30' 8"	36' 11"
Refrigerator (cu. feet)	10	10	10	10	10	10
Water Heater Cap. (gal. G/E w/DSI)	6	6	6	6	6	6
Fresh Water Cap. (gal.)	40	40	40	40	40	40
Waste Water Cap. (gal.)	32	32	32	32	32	32
Gray Water Cap. (gal.)	32	32	32	32	32	32
LP Gas Cap. (lbs.)	40	40	40	40	40	40
Furnace BTUs (1,000s)	30	30	30	30	30	30
Tire Size	14"	14"	14"	14"	14"	15"
Awning	15'	18'	17'	20'	20'	18'

COSTRUKCE







SENSIBLE Layouts

The generous pantry is situated next to the refrigerator. While the oversized bunkhouse features double windows and underbunk storage. (C261BHKSE shown)



Stylish, adventurous and **BEAUTIFUL INSIDE & OUT!**

Affordable yet well-appointed, **CONNECT** offers creative floorplans. You'll love the gorgeous décor, entertainment features and high-end fiberglass exterior.

CONNECT is packed with standard features typically available only as options:

- Wide doorways
- Residential kitchen with pantry
- Flush-floor slideouts
- Storage galore





performs double duty – the solid hardwood table includes a built-in hinged storage leaf, and the front-hinged dinette seats lift up for more storage. (C291RL shown)







The 8-cubic-foot gas/electric **OUBLE-DOOR REFRIGERATOR** with veggie bin. Deep under-mount **STAINLESS STEEL KITCHEN SINK** with stainless steel high-rise pull-down sprayer faucet. (C291RL shown)

COMFORTS AND AESTHETICS OF HOME

Bright LED lighting

adds to the appeal

.....

Kitchens feature solid wood glazed maple cabinetry with modern bar handles and frosted glass accents.

Island and L-shaped KITCHEN FLOORPLANS create spaciousness, with fresh LED lighting throughout. The seamless countertops are durable, beautiful and easy to clean.

WARMTH & CHARM with the optional 30-inch fireplace. LED TV and multimedia stereo with Bluetooth DVD and NFC wireless connectivity.

Wood-grain linoleum resists cold-cracking



m décor

3261RKK : Crea

60 X 80-INCH QUEEN BED
with overhead cabinets and under-bed storage, nightstands, and built-in padded headboard.
GENEROUS FULL-LENGTH CLOSET ()
offers hanger and shelf space. (C303RL shown)



J. J. . J.

.

FULL BATH features a roomy shower with skylight, medicine cabinet, and vanity with counter space. Most floorplans include a linen closet. (C303RL shown)



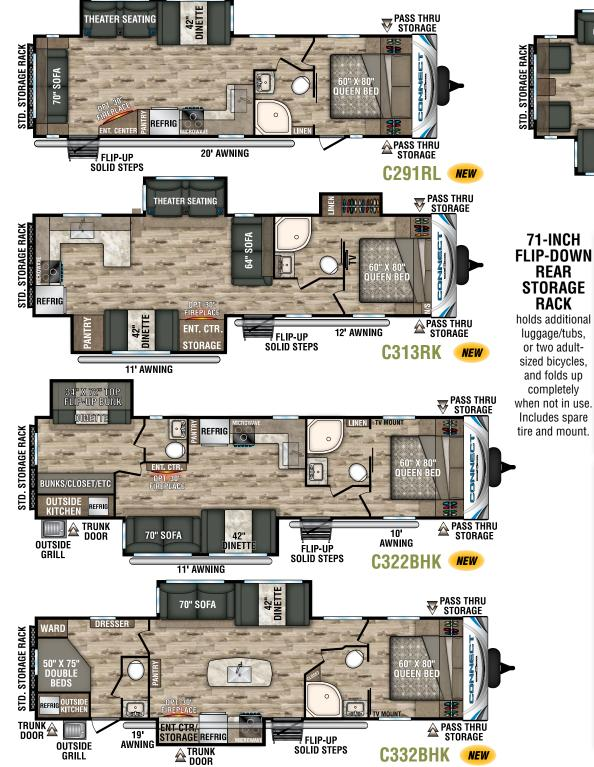












STANDARDS CONNECT 3/8" Fully Walk-On Roof Decking 1-Piece Seamless Roof w/

- SuperFlex[®] Roofing Material UVA & UVB Resistant Gelcoat Lamilux[®] Exterior Fiberglass
- Protective Front Diamond Plate
- Extra-Large Baggage Doors w/ Magnetic Catches
- KZ Easy-Catch Baggage Door Systems
- LED Exterior Lighting
- Outside Entertainment Prep (EXT 110V & cable outlets)
- · Outside Shower
- (4) Stabilizer Jacks
- (2) 20# LP Bottles w/Bottle Cover
- Satellite & Cable Hookups
- 30 AMP Service
- 13.500 BTU A/C
- Water Heater Bypass
- Black Flush Tank
- Digital TV Antenna w/Booster
- 3-Burner Range w/Oven
- High-Rise Faucet
- Rich Woodbridge Maple Cabinetry
- Hand-Crafted Mortise & Tenon Glazed Cabinet Doors

Lightweight Travel Trailers

UVW (Unloaded Vehicle Weight)*

NCC (Net Carrying Capacity)

Exterior Height w/ A/C

Fresh Water Cap. (gal.)

Waste Water Cap. (gal.)

Gray Water Cap. (gal.)

Furnace BTUs (1,000s)

LP Gas Cap. (lbs.)

Tire Size

Awning

Water Heater Cap. (gal. G/E w/DSI)

Drv Hitch Weight*

Drv Axle Weight*

Interior Height

Exterior Width

Exterior Lenath Refrigerator (cu. feet)

GVWR

Roller Ball Bearing Drawer Glides

- Linoleum Throughout
- LED Interior Lighting
- Nightshades
 - Shower Surround
 - · Skylight over Tub
 - · Roof Vent in Bath
 - High Thread Count Quilted **Reversible Queen Bedspread**
 - · Gas Struts on Bed Base

OPTIONS

- Roof Ladder
- Pillowtop Mattress
- Tri-Fold Hide-a-Bed Sofa (N/A) C241BHK)
- 50 AMP Service for 2nd A/C
- 15,000 A/C IPO 13,500 BTU
- 2nd A/C 13.5K
- F/S Dinette Table & 4 Chairs IPO Dinette (N/A C241BHK)
- Theater Seating w/Heat & Massage Features IPO Jackknife (N/A C241BHK. C303RL)
- Bumper Mount Grill
- MaxAir Vent Fan (bathroom only)

C241RLK

5.670

620

5.050

1,130

6.800

78"

10' 8"

96"

29' 8"

8

6

40

32

32

40

30

14"

18'

C261RB

6.050

720

5.330

950

7.000

78"

10' 8"

96"

30' 9"

8

6

40

32

64

40

30

14"

19

C261RKK

6.080

590

5.470

920

7.000

78"

10' 8"

96"

31'

8

6

40

32

64

40

30

14"

16'

- Bedroom LED TV w/Inside/Outside TV Bracket
- Front & Rear Electric Stabilizer
- Jacks

C241BHK

5,120

690

4.430

1,680

6.800

78"

10'7"

96"

29' 1"

8

6

40

32

32

40

30

14"

18'

*This weight reflects the rolling average unit weight for each model. Your trailer weight will vary according to optional equipment.

- Trundle Bed IPO Dinette in Bunk Slide (C322BHK)
- 10 CU FT 12V Refrigerator IPO 8 CU FT Stainless Steel Gas/Electric Refrigerator
- Wireless Backup Camera System -Observation
- · Radiant Technology Package (foil in floor, roof, front & rear)
- 30" Fireplace

PLATINUM PACKAGE

- Fiberglass Front Cap
- Pillowtop Mattress
- Headboard

KZ ADVANTAGE PACKAGE (MANDATORY OPTION) EXTERIOR

- Color Infused Titanium Exterior Fiberalass
- Flip-Up Entry Step (main entry)
- Friction Hinged Entry Door
- Power Front Jack

C261RL

6.050

700

5.350

950

7.000

78"

10' 8"

96"

31' 2"

8

6

40

32

32

40

30

14"

20'

- Key-Alike Program for Baggage & Entry Doors
- Magnetic Catches for Baggage Doors

C271BHK

6.240

780

5.460

960

7.200

78"

10' 8"

96"

32' 10"

8

6

40

32

64

40

30

14"

17'

C281BH

6.170

730

5.440

1.830

8.000

78"

10' 8"

96"

33' 11"

8

6

40

32

32

40

30

15"

18'

C281BHK

6.100

760

5.340

1,100

7.200

78"

10' 9"

96"

32' 7"

8

6

40

32

32

40

30

14"

15'

- · Screenshot on Entry Door
- Large Folding Grab Handle

- Exterior Speakers
- Spare Tire
- TovLok[®] Solar Prep
- Backup Camera Prep
- Flip Down 71" Storage Rack
- Equa-Flex[®] Suspension
- Nitrogen Filled Tires
- · Battery Disconnect Switch
- Climate Package (heated, insulated & enclosed underbelly)

INTERIOR

- Jackknife w/Middle Console & Bolster Arms
- Drop-In Cooktop w/Glass Cover & Oven
- · Bed Storage System
- 12V Dual USB Port in LR
- Seamless Countertops w/Deep Undermount Stainless Steel Kitchen Sink
- Sink Covers
- Plywood Bed Base w/Gas Struts
- 12V Dual USB in Bunk Area
- (2) 6.5" Interior Speakers
- LED TV

C291RL

6.595

705

5.890

1,705

8.300

78"

10' 8"

96"

33' 11'

8

6

40

32

32

40

30

15"

20'

 Multimedia Stereo w/Bluetooth. DVD & NFC Wireless Connectivity

C303RL

7.290

780

6.510

1.010

8.300

78"

10' 8'

96"

35'

8

6

40

32

32

40

30

15"

13'

C313RK

7.700

890

6.810

1,100

8.800

78"

10' 8"

96"

35' 11"

8

6

40

32

64

40

30

15"

11'/12'

C322BHK

7.700

790

6.910

1,100

8.800

78"

10' 8'

96"

37' 9"

8

6

40

64

64

40

30

15"

10'/11

- (2) LED Motion Sensor Lights
- 60"x 80" Queen Mattress
- 36" Storage Bins at Dinette
- Kitchen Skylight
- Bright White LED Light Strip above Slideout Room (main LR only)
- Flush Floor Slideouts
- Wider Pocket/Passage Interior Doors

KZ CONVENIENCE PACKAGE (MANDATORY OPTION) EXTERIOR

- Aluminum Wheels
- Power Awning w/LED Light Strip
- Omnidirectional HDTV Antenna
- LED Lights in Exterior Speakers

INTERIOR

C332BHK

7,805

995

6.810

995

8.800

78"

10' 8"

96"

37' 9"

8

6

40

64

64

40

30

15"

19'

- Residential Grade Linoleum
- 8 CU FT Gas/Electric Refrigerator w/ **Temperature Controls**
- Stainless Steel Microwave

Interior Control Switches on

Porcelain Toilet w/Foot Flush

Overhead End Cabinet

 Stainless Steel Residential Kitchen Faucet w/Pulldown Spraver

Accent Trim on Corners/Entry Doors

Cream

Kona

CONNECT. & CONNECT **EXTERIOR FEATURES**



FLIP-UP ENTRY STEP provides solid footing. and folds neatly away. The friction-hinged entry door with grab-bar and screen-shot feature eliminates slamming and makes for safe, easy passage. (Connect only)



5/8" TONGUE & GROOVE PLYWOOD



ALUMINUM WHEELS and nitrogen-filled radial tires are standard. (Connect only)



POWER AWNING WITH LED light strip provides relaxing nighttime ambience.

LIGHTED TONGUE

JACK

assists setup and teardown.

12V DUAL

USB PORTS in

living room and bunk area.



OUTDOOR KITCHEN (floorplan specific) features cooktop. refrigerator, and storage shelf.





LED MOTION **SENSOR LIGHTS** at entry door, pantry and storage pass-through. (Connect only)



CABLE & SATELLITE prewired hookups





includes fiberglass front cap, pillowtop mattress, and stylish padded headboard. (Connect only)





Added insulation so you can extend the camping season, with a fully enclosed, insulated and heated underbelly to protect tanks and pipes (R-9 sidewalls. R-20 roof, and R-24 floor).





BACKUP **CAMERA PREP**



Owning and operating an RV has never been easier. Everything you need is now in the palm of your hand.



Track RV Maintenance



Keep RV Service Close

Set Custom Notifications

Reference Checklists for RV Trips







True 2-Year Limited Warranty!

KZ's 24-month hitch-to-bumper limited warranty umbrella is the best two-year warranty in the business, covering more than 1,500 operation codes for a full two years and approved for full-time living, thus protecting your investment while you enjoy your RV. You've found the RV that fits your needs... now you want total confidence in your selection. Because KZ has total confidence in the products we build, we can pass that along to the original purchaser, starting from the date of delivery. Rest easy... you've partnered with the right manufacturer!

KZ Recreational Vehicles... A History in Progress

Sam King and Daryl Zook built a truck camper in 1972, with founding principles of quality, fairness, courtesy and integrity. Nearly 50 years later, our 625 employees build your recreational vehicles, on our 100+ acre campus in Shipshewana, IN. When you communicate with KZ, you'll always be speaking with someone who takes you seriously and treats you with respect. Thank you for considering KZ, and welcome to our world-wide family of satisfied customers!

Dealer:

RVIA

Est. 1972

985 N 900 W • Shipshewana, IN 46565 E-mail kz@kz-rv.com • www.kz-rv.com

Due to continual research and advances, manufacturer reserves the right to change specifications, design, price and equipment without notice, and assumes no responsibility for any error in this literature. Some items shown are not included as standard or optional equipment. ©2019KZ | 05/20/19 | 15M