SPORTSMEN®

TRAVEL TRAILERS & FIFTH WHEELS



SPORTSMEN TRAVEL TRAILERS

are engineered and build to exceed your expectations. Backed by KZ's 2-year warranty, we stand behind our products. From the Equa-Flex suspension to the Superflex roof membrane with its 12-year warranty, and everything in between, Sportsmen offers a floorplan that is right for you.

The floor is constructed with 5/8" tongue and groove plywood and beautifully covered with Congoleum linoleum with 3 year cold crack warranty. The living area is spacious and loaded with quality furnishings and components. Seamless countertops, undermount kitchen sink with covers, 8 cubic foot refrigerator, multimedia stereo with DVD, Bluetooth and NFC wireless connectivity, and much more.





The queen-sized bed is surrounded by overhead cabinets, two hanging wardrobes, LED lighting and spacious under bed storage.

S323BHK | Linen décor



Perfect for family and friends! The dinette table converts to a comfortable bed with an additional overhead flipdown bed.









Storage is amazing. The S323BHK features a hanging wardrobe, plenty of shelved cabinets and a large rear window with plenty of counter space below. If the weather doesn't cooperate, no problem. Enjoy the indoors for awhile!

SPORTSMEN FIFTH WHEELS

Everything you expect and more! Built with K-Z's 2-year warranty. Super-sized panoramic slideroom windows surround the plush interiors. Built on 5/8-inch tongue and groove plywood, the floor is covered with Congoleum® linoleum, with a 3-year cold crack warranty.

Optional dinette with four chairs, seamless countertops, blue LED accent lighting in the main living area. Multimedia stereo with DVD, Bluetooth and NFC wireless connectivity are just a few of the many interior standards and options to choose from.



344BH | French Roast

A beautifully designed kitchen to cook in and enjoy. 8 cubic foot refrigerator with temperature control, plenty of counter space for all your appliances, food prep and décor. Kitchen island with attractive wood design and overhead skylight.





A queen-sized bed and elegant wardrobe slideout are standard in most Sportsmen fifth wheels.



Additional hanging wardrobe space with shelved cabinet storage.



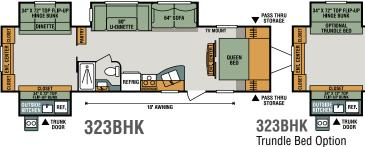
Pass-through bathroom with entry from the master bedroom, as well as main living area access.





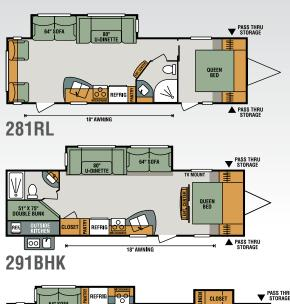
312BHK

312BHK Trundle Bed Option



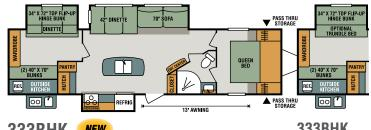


362BH





322IK



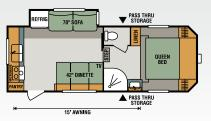
| 333BHK • | IEW . | Trundle Bed |
|-----------------------|-------------------|---------------|
| TRUNK DOOR | | Option |
| 70" X 80" KING BED | NEN A SOFA | |
| C10SE1 | | CENTER CENTER |
| WHANA LOLESZER J | PATIO DOOR TABLE/ | |
| 363FI | 18' AWNING TABLE? | |

| 9 | $rac{1}{2}$ | |
|---|-------------|----|
| | n s | н. |
| | | |

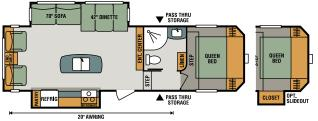
| Travel Trailers | 281RL | 282BHK | 291BHK | 312BHK | 322IK | 323BHK | 333BHK | 362BH | 363FL |
|------------------------------------|--------|---------|--------|--------|---------|---------|--------|--------|--------|
| UVW (Unloaded Vehicle Weight)* | 6,260 | 6,080 | 6,280 | 7,060 | 7,690 | 7,680 | 8,520 | 8,150 | 8,910 |
| Dry Hitch Weight* | 790 | 840 | 760 | 600 | 890 | 700 | 950 | 1,150 | 1,460 |
| Dry Axle Weight* | 5,470 | 5,240 | 5,520 | 6,460 | 6,800 | 6,980 | 7,570 | 7,000 | 7,450 |
| NCC (Net Carrying Capacity) | 1,740 | 2,720 | 1,720 | 1,740 | 1,110 | 1,120 | 980 | 2,310 | 1,550 |
| GVWR | 8,000 | 8,000 | 8,000 | 8,800 | 8,800 | 8,800 | 9,995 | 10,460 | 10,460 |
| Interior Height | 82" | 78" | 82" | 82" | 82" | 82" | 82" | 82" | 82" |
| Exterior Height w/ A/C | 11' 3" | 10' 11" | 11' 4" | 11' 2" | 10' 11" | 11' 4" | TBD | 11' 4" | 11' 4" |
| Exterior Width | 96" | 96" | 96" | 96" | 96" | 96" | 96" | 96" | 96" |
| Exterior Length | 32' 1" | 32' 8" | 32' 3" | 34' 4" | 35' 4" | 35' 11" | 36' 8" | 40' 9" | 40' 9" |
| Refrigerator (cu. feet) | 8 | 8 | 8 | 8 | 8 | 8 | 8 | 18 | 18 |
| Water Heater Cap. (gal. G/E w/DSI) | 6 | 6 | 6 | 6 | 6 | 6 | 6 | 6 | 6 |
| Fresh Water Cap. (gal.) | 38 | 40 | 38 | 38 | 38 | 38 | 38 | 38 | 38 |
| Waste Water Cap. (gal.) | 32 | 32 | 32 | 32 | 32 | 32 | 32 | 32 | 32 |
| Gray Water Cap. (gal.) | 32 | 32 | 32 | 32 | 32 | 32 | 64 | 64 | 64 |
| LP Gas Cap. (lbs.) | 60 | 40 | 60 | 60 | 60 | 60 | 60 | 60 | 60 |
| Furnace BTUs (1,000s) | 20 | 25 | 30 | 30 | 30 | 30 | 30 | 30 | 30 |
| Tire Size | 15" | 15" | 15" | 15" | 15" | 15" | 15" | 15" | 15" |
| Awnina | 18' | 16' | 18' | 16' | 14' | 18' | 13' | 20' | 18' |

^{*}This weight reflects the rolling average unit weight for each model. Your trailer weight will vary according to optional equipment.

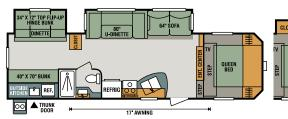
FIFTH WHEE



231RK



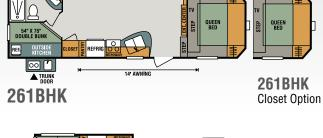
282**I**K 282**I**K **Closet Option**

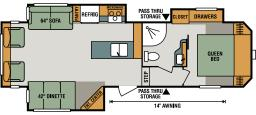


301BHK **Closet Option**

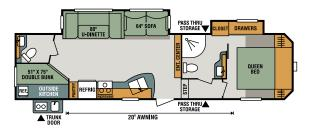


301BHK Trundle Bed Option

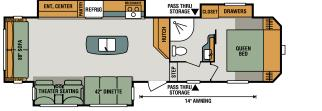




293RL



322BHK



333**IK**

301BHK



| ENT. CENTER REFRIG | 34" X 72" TOP FLIP-UP HINGE BUNK | PASS THRU | DRAWERS |
|---------------------------------------|-------------------------------------|-------------------|-----------|
| S S S S S S S S S S S S S S S S S S S | 70" JIFFY SOFA BELOW | | QUEEN BED |
| THEATER SEATING 42° DINETTE | 14 | PASS THRU STORAGE | |

344BH **NEW**

| OOOTIN | | | | OTTDI | | | | |
|------------------------------------|--------|--------|--------|--------|---------|--------|--------|-----------|
| Fifth Wheels | 231RK | 261BHK | 282IK | 293RL | 301BHK | 322BHK | 333IK | 344BH |
| UVW (Unloaded Vehicle Weight)* | 5,925 | 7,130 | 7,540 | 7,860 | 7,830 | 8,270 | 8,510 | 10,030 |
| Dry Hitch Weight* | 860 | 1,440 | 1,210 | 1,620 | 1,420 | 1,770 | 1,490 | 1,800 |
| Dry Axle Weight* | 5,065 | 5,690 | 6,330 | 6,240 | 6,410 | 6,500 | 7,020 | 8,230 |
| NCC (Net Carrying Capacity) | 1,075 | 1,670 | 1,260 | 1,340 | 1,370 | 1,730 | 1,890 | 1,970 |
| GVWR | 7,000 | 8,800 | 8,800 | 9,200 | 9,200 | 10,000 | 10,400 | 11,995 |
| Interior Height | 92" | 92" | 92" | 92" | 92" | 92" | 92" | 84" - 95" |
| Exterior Height w/ A/C | 11' 8" | 12' 4" | 12' 7" | 12' 5" | 11' 11" | 12' 5" | 12' 5" | 12' 7" |
| Exterior Width | 96" | 96" | 96" | 96" | 96" | 96" | 96" | 96" |
| Exterior Length | 25' 4" | 31' | 31' 6" | 32' 9" | 33' 1" | 35' 9" | 35' 9" | 39' 7" |
| Refrigerator (cu. feet) | 8 | 8 | 8 | 8 | 8 | 8 | 8 | 8 |
| Water Heater Cap. (gal. G/E w/DSI) | 6 | 6 | 6 | 6 | 6 | 6 | 6 | 6 |
| Fresh Water Cap. (gal.) | 38 | 38 | 38 | 38 | 38 | 38 | 38 | 38 |
| Waste Water Cap. (gal.) | 57 | 32 | 57 | 57 | 32 | 89 | 57 | 57 |
| Gray Water Cap. (gal.) | 89 | 32 | 57 | 57 | 32 | 57 | 57 | 89 |
| LP Gas Cap. (lbs.) | 60 | 60 | 60 | 60 | 60 | 60 | 60 | 60 |
| Furnace BTUs (1,000s) | 25 | 25 | 30 | 30 | 30 | 30 | 30 | 30 |
| Tire Size | 15" | 15" | 15" | 16" | 15" | 15" | 15" | 16" |
| Awning | 15' | 14' | 20' | 14' | 17' | 20' | 14' | 16' |
| | | | | | | | | |

^{*}This weight reflects the rolling average unit weight for each model. Your trailer weight will vary according to optional equipment.

Standards

- New Aerodynamic Front Profile
- Diamond Plate Rock Guard on Front of Travel Trailers
- · Enclosed Pin Box on FW's
- 3/8" Fully Walk-On Roof Decking
- 1-Piece Seamless Roof w/SuperFlex® Roofing Material
- · Awning w/Drip Rail & Spouts
- Tinted Windows
- Super-Sized Panoramic Slideroom Window
- · Radius Entry Door
- · Smooth Screwless Baggage Doors
- · LED Pass-Through Storage Light
- Cable Hookup
- Digital TV Antenna w/Booster
- Self-Adjusting Electric Brakes
- · Radial Tires
- Rear Bumper w/Sewer Hose Storage
- Winter Bypass Kit
- 2 or 4 Stabilizer Jacks (model specific)
- Outside Shower (N/A w/outside kitchen)
- (2) 30# Gas Bottles w/Bottle Cover
- 30 AMP Service
- 13,500 BTU A/C
- 3-Burner Cooktop
- Range Hood w/12V Light & Exhaust Fan
- Microwave w/Turntable
- Oven
- LP/Electric Double-Door Refrigerator
- · Acrylic Sink w/High-Rise Faucet
- Solid Wood-Framed Mortise & Tenon Glazed Cabinet Doors
- Roller Ball Bearing Drawer Guides
- . Decorative Light above Slideout Dinette
- · Large Overhead Cabinets
- LED Interior Lighting
- Residential Crack-Resistant Congoleum® Linoleum Throughout
- Monitor Panel
- Built-In Medicine Cabinet w/Mirror in Bath
- Tub Surround
- · Power Vent in Bath
- Skylight over Shower
- Queen Mattress
- Reversible Quilted Comforter
- Flush-Floor Bedroom (FW)
- · Main Bedroom Roof Vent

K-Z Advantage Package

(mandatory option)

- 2-Tone EXT Side Metal
- Nitrogen-Filled Tires
- Power Awning w/LED Light Strip
- 5/8" Tongue-&-Groove Plywood
- Key-Alike Program for Baggage & Entry Doors
- Bed Storage System
- · Black Tank Flush
- 6-GAL LP/Electric DSI Water Heater
- Friction Hinge Entry Door
- Power Front Jack w/LED Light
- · Large Folding Grab Handle
- Spare Tire
- Exterior Speakers
- · Amber Step Light
- Solar Prep
- Backup Camera Prep
- Flip-Down 71" Storage Rack (N/A 362BH, 363FL)
- Alumi-Tread® Entry Steps
- Equa-Flex® Suspension
- · Battery Disconnect
- ToyLok®
- Climate Package including Insulated/Heated/ Enclosed Underbelly
- Push-Back Recliners (STD in lieu of barrel chairs)
- Seamless Countertops w/Under-Mount Kitchen Sink & Sink Covers
- Dinette Doors w/36" Pullout Storage Bins
- Upper Bunk Windows (select models)
- · Drop-In Cooktop w/Glass Cover
- 8 CU FT Refrigerator w/Temp Controls
- Kitchen Skylight
- (2) LED Motion Sensor Lights
- Blue LED Light Strip above Slideout Room (main LR only)
- 12V Dual USB Port
- Jackknife Sofa w/Middle Console & Sofa Arms
- (2) 6.5" Interior Speakers
- Multi-Media Stereo w/DVD, Bluetooth & NFC Wireless Connectivity
- Foot-Flush Toilet
- · Pleated Shades
- · Queen Pillowtop Mattress
- · Plywood Bed Base w/Gas Struts

Options

- Color-Infused Ivory Exterior Fiberglass (N/A 362BH, 363FL)
- 15,000 BTU A/C IPO 13,500 BTU A/C
- 2nd A/C (13,500 BTU)
- 50 AMP Service w/2nd A/C Prep
- 39" LED TV (N/A on 231RK)
- 32" LED TV (231RK only)
- Bedroom LED TV w/Inside/Outside Bracket
- Radiant Technology PKG (foil in floor, roof, front, rear)
- Freestanding Dinette Table & 4 Chairs IPO dinette (mandatory on 363FL)
- Tri-Fold Hide-a-Bed Sofa IPO Jackknife (mandatory on 362BH, 363FL, 333IK)
- Theater Seating IPO Jackknife (333BHK, mandatory on 333IK, 344BH)
- Plumbed for Washer/Dryer w/50 AMP (STD on 362BH, 363FL)
- Wardrobe Slide (261BH, 282IK, 301BHK)
- Front & Rear Electric Stabilizer Jacks (TT's only)
- Electric Rear Stabilizer Jacks (FW only)
- Fireplace (N/A 281RL, 231RK, 282IK, 322BHK)
- 16" Tires & Aluminum Wheels (FW's only)
- Central Vac (FW's only)
- MaxxAir® Vent Fan in Living Room OR Bath
- Bunk Slide Trundle Bed IPO Dinette (312BHK, 323BHK, 333BHK, 301BHK)
- · Wireless Backup Camera System
- Bumper-Mount Grill
- · Roof Ladder









