

Toy Haulers





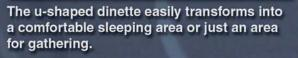
The New Vision Sportster is designed for maximum comfort and space. The eight foot dinette in the 40P and 38P offers enough space to comfortably accommodate four to six people.

Hidden storage

The New Vision Sportster 40P and 38P offer a cross conversational layout provides plenty of room for relaxation or entertainment.







di bo



In need of more sleeping area? Then you'll enjoy the benefits of having the standard queen bed loft with its own area for a TV.



Many models offer a TV swivel for optimal viewing.

The New Vision kitchen offers an excellent combination of functionality and luxury.

The side aisle bathroom is designed for a little extra privacy. Available on the 40P, 38P, and 38SB models.





With the large pantry and the generous amount of cabinet and countertop space the kitchen in the spacious 41K and 37K floorplans offer more than enough storage for all your cooking needs.

Our unique sofa and dinette combination create an open roomy space you will truly enjoy, especially when the night falls, or as it occasionally does, the rain falls.



41K/37K TOY HAULER



All New Vision floorplans are designed to maximize storage. The 41K and 37K are no exception. The bathroom offers a large linen cabinet and separate storage cabinet for all your bathroom supplies and more.



The elegant bedroom of the New Vision offers the perfect amount of storage space for all your personal belongings. With the loft above the garage area, hide-a-bed sofa and optional cargo beds, the New Vision sleeps large families and lots of friends comfortably. Treat yourself by upgrading the master queen bed to a king size bed (available in most floorplans).



The oversized dinette offers plenty of room for four to eat comfortably.



The bedroom/bathroom suite in the New Vision is elegant and roomy. It offers an incredible amount of the rich cherry cabinetry found in all New Visions. You will appreciate items such as a one piece fiberglass shower and porcelain toilet that add to the residential feel these floorplans offer.



FLOORPLANS



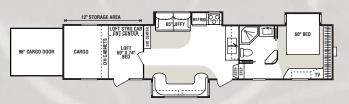
37K UVW - 13515 • Dry Hitch Weight - 2940 • NCC - 3485 • Ext. Length - 38'11"



385B UVW - 13420 • Dry Hitch Weight - 2974 • NCC - 4580 • Ext. Length - 38'8"







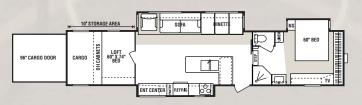
40P UVW - 13965 • Dry Hitch Weight - 2978 • NCC - 4035 • Ext. Length - 42'5"



41K UVW - 13985 • Dry Hitch Weight - 3220 • NCC - 4015 • Ext. Length - 42'5"



41RL UVW - 13985 • Dry Hitch Weight - 3130 • NCC - 4035 • Ext. Length - 42'5"



41KG UVW - 14265 • Dry Hitch Weight - 3195 • NCC - 3735 • Ext. Length - 43'5"

FEATURES



Optional electric beds maximize your area.



The optional work station makes it easy to store all your garage necessities.



The standard LP quick disconnect allows you to bring your big grill along.



The optional pull down screen extends your living area to the garage.



D-rings are standard for securing your vehicles.



Garage shelf storage with security netting.



The standard wet storage can be used as a cooler for unwanted traffic in the unit.

SPECS AND OPTIONS

	37K	38SB	38P	40P	41K	41RL	41KG
UVW (Unloaded Vehicle Wt.)	13515	13420	13650	13965	13985	13985	14265
Dry Hitch Wt.	2940	2974	2913	2978	3220	3130	3195
Axles	5200 (3)	6000 (3)	6000 (3)	6000 (3)	6000 (3)	6000 (3)	6000 (3)
NCC (Net Carrier Capacity)	3485	4580	4350	4035	4015	4015	3735
GVWR	17000	18000	18000	18000	18000	18000	18000
Exterior Height (w/ A/C)	13'1"	13'1"	13'1"	13'1"	13'1"	13'1"	13'1"
Exterior Length	38'11"	38'8"	40'5"	42'5"	42'5"	42'5"	43'5"
Exterior Width	102"	102"	102"	102"	102"	102"	102"
Fresh Water Cap. (gal.)	110	110	110	110	110	110	110
Waste Water Cap. (gal.)	50	50	50	50	50	50	50
Gray Water Cap. (gal.)	50	50	50	50	50	50	50
LP Gas Cap. (lbs.)	60	60	60	60	60	60	60
Furnace BTUs (1000's)	30	30	30	30	30	30	30
Tire Size	15"	16"	16"	16"	16"	16"	16"

Convenience Package (Forced Package)

• EZ Lube Axles

- Tinted Windows
- 15.000 BTU A/C
- Foot Flush Toilet
- Hi Output Range w/ Auto Igniter and 22" Oven
- Water Heater By Pass
- TV Antenna w/ Booster

Sink Covers

- Microwave
- Awning
- Fold-Away Entry Handle
- Two Security Lights
- Stabilizer Jacks • Electric Front Jacks
- Spare Tire and Hoist

Convenience Plus Package (Forced Package) Work Cabinet • Fuel Cell w/ Pump

- Exterior Ladder
- Shocks
- Gel Coat
- **High Gloss Exterior** Diamond Plate
- **Garage Protection**
- Generator Prep.

Additional Options

- Fantastic Fan in Kitchen
- Recliner (Glider Rocker)
- Table and Four Chairs
- Table and Four Chairs w/ Leaf
- French Doors (N/A 38P, 40P and 41RL)

- Exterior Shower Ceiling Fan • 8 Cubic Ft. Refrigerator
- Flex Foil Insulation
- Bedroom Slide
- Second Entry Door
- Upgraded Stereo System Second 13,500 BTU A/C
- in Bedroom
- Central Vacuum
- 10 Cubic Ft. Refrigerator Fantastic Fan in Bedroom
- Countertop Extension

 Bedroom Loft • Tuff Ply on Garage

• 10 Gallon Water Heater

Skylight over Shower

Satellite Prep.

• 50 Amp Service

CD/DVD Player

Stove Cover

Black Tank Flush

Refrigerator Panel

- Floor and Door D-Rings in Garage
- Aluminum Fenders
- Ramp Extension
- King Size Bed
- (IPO Night Stand)
- Riser Kit
- Onan 5.5 Generator Outside Stereo
- w/ Speakers
- Thermal Pane Windows

- Neo-Angle **Fiberglass Shower**
- Television
- Day/Night Shades
- Heated and Enclosed Underbelly
- Hide-A-Bed
- LP Quick Disconnect
- Threshold Protection
- Pressure Washer Aluminum Frame
- Side Walls
- Aluminum Wheels
- Fantastic Fan in Garage
- Roll Out Tray
- Pull Down Screen Wall
- Plumbing for W/D in Cargo
- Electric Beds in Cargo
- Convertible Sofa/Bed
- (Must Opt. Elec. Rear Beds)

DECOR OPTIONS

ASPEN









GRANITE





An innovative leader in RV design and development, K-Z's desire is to engineer affordable, high-value products that deliver customer satisfaction year after year.

See for yourself why K-Z has been awarded the Dealer Satisfaction Index six years in a row.

2X2 WARRANTY – The K-Z 2x2 Warranty is a manufacturer's warranty. Each K-Z product is warrantied to the original purchaser for twenty-four (24) months from the original date of purchase. Coverage includes appliances, components, construction and FULL structure. Our warranty is also transferable within the first two (2) years for a small processing fee. For a copy of the warranty with full terms and conditions, ask your local K-Z Dealer or visit our web site at http://www.kz-rv.com.

VEHICLE LOADING – Every effort has been made to provide the greatest number of options for the recreational owner. Each owner is responsible to select loads allowing the recreational vehicle to remain within the manufacturer's specified chassis weight limits. Do not overload the recreational vehicle.

UNLOADED VEHICLE WEIGHT (UVW) – The typical weight of this trailer as built at the factory. The UVW does not include cargo, LP gas, fresh water, options or dealer-installed accessories.

GROSS VEHICLE WEIGHT RATING (GVWR) – The maximum permissible weight of the trailer, including the UVW plus passengers, all cargo, personal items, fluids, options and dealer-installed accessories. The GVRW is equal to or greater than the sum of the UVW and the NCC.

NET CARRYING CAPACITY (NCC) – The maximum weight of all passengers, personal items, fresh water, food, tools, LP gas, other cargo and dealer-installed accessories* that can be carried by the trailer. NCC is equal to or less than GVWR minus UVW.

* The addition of options will decrease the NCC.

It is important for your safety and enjoyment that your tow vehicle be adequately sized and equipped to tow and handle the GVWR of the RV you select. Review weights and rating of your tow vehicle and consult a competent advisor for questions or advice. Whether you are new to RVing or a seasoned veteran, get a feel for the performance of your tow vehicle and the RV together before heading out on the roadways. When you tow an RV, you must drive differently than you do when driving a single vehicle. Practice hooking up, driving, backing up and braking in a safe environment or seek out professional instruction.

See specification chart. K-Z affixes a weight label to each new RV which lists weight information for that vehicle.

NOTE: This information is intended as a guide only. Weights of individual vehicles are approximate. Consult your Owner's Manual for complete loading, weighing and towing instructions. All weights may vary.

Dealer:



K-Z ● 0985 N 900 W ● Shipshewana, IN 46565 E-Mail kz@kz-rv.com ● www.kz-rv.com

Due to continual research and advances, manufacturer reserves the right to change specifications, design, price and equipment without notice, and assumes no responsibility for any error in this literature. Some items shown are not included as standard or optional equipment.

